STANDARD FEATURES

INTERIOR APPOINTMENTS

Power Drop-Down Front Bunk Self-Closing Ball Bearing Drawer Guides Throughout Thermofoil Countertops Throughout

High-Gloss Wood Grain Brushed Nickel Hardware

Hardwood Cab Doors/Flat Panel Radius Slider Windows with Safety Glass Reclining/Swivel Pilot Seats Soft Touch Jackknife Sofa

Standard Booth Dinette (33BH, 30FW, 31SB)

Privacy Roller Shades Coach L-Lounge Dinette (27KB)

Round Cockpit Pedestal Table Easy-Clean Cockpit floor

INTERIOR EQUIPMENT

Radio AM/FM and Bluetooth Satellite Prep Wire to Roof

Exterior Cable TV Jack LP Leak Alarm and Smoke Detector

Carbon Monoxide Detector Fire Extinguisher

King Jack TV Antenna 32" LED TV Coach (27KB, 30FW, 33BH) 50" LED TV Coach (31SB only)

DVD Player in Living room Broom Closet

Mud Room at Stepwell Pull-Out Pantry with Counter Top (31SB, 33BH)

Range Hood with Light

High-Rise Kitchen Faucet Stainless Steel Double Bowl Kitchen Sink 3-Burner Range

Tile Backsplash

BATH AND WATER

Porcelain Toilet with Foot Flush One-Piece ABS Shower Surround Upgraded Shower Curtain Power Bath Vent 6-Gallon (Gas) D.S.I Water Heater Demand Water Pump Skylight Over the Shower

Stainless Steel Lavatory Sink

SLEEPING

Queen Bed 60Wx74L (30FW, 33BH) King Bed 70Wx74L (27KB. 31SB) Serta Mattress

Designer Headboard 32" LED TV Bedroom

> ELECTRICAL/HEATING/AC 30' 30-Amp Power Cord

Automatic Transfer Switch 55-Amp Converter with Distribution Panel

GFI Circuit Outside Receptacle Emergency Start Switch

Exterior LED Strip Light 30,000-BTU Electronic Ignition Furnace 15,000-BTU Roof Air Conditioner-Ducted Duel 12V Coach Batteries

4.0 Generator ONAN Coach Command Center

LED Interior Lights

AUTOMOTIVE/EXTERIOR

Back Up Monitor with Side Cameras

Mega Rear Storage (30FW)

Tilt Steering Wheel

Intermittent Wipers

Dash Air Conditioning

Rear Mud Flaps Only

Radius Trunk Doors

Fiberglass Front Cap

Power Entrance Step-Single

High-Gloss Oyster Sidewalls

Crowned, Laminated TPO Roof

Cab Privacy Shades

Cruise Control

Radial Tires

INTERIOR COLOR SELECTIONS Computer Work Station with USB, 12V, 110V Desert Spice

Scenic Swirl Copper Penny

WOOD GRAINS

OPTIONAL FEATURES

Estate Cherry Cappuccino Cherry

EXTERIOR COLOR SELECTIONS

Standard Oyster Fiberglass with Vinyl Graphics OPT Oyster Fiberglass with Partial Paint and Vinyl Graphics OPT Full-Body Paint (Sand Castle)

OPTIONS

Automatic Leveling Jacks

CSA Up-Fit

• Two 13,500-BTU Air Conditioners

15.000-BTU A/C with Heat Pump Front

15.000-BTU A/C with Heat Pump Rear

Frameless Tinted Windows with Safety Glass

32" LED TV Above Entry Door (31SB Only)

Diamond Shield - (Required with Full Paint)

Travel Easy Roadside Assistance (Coach-Net)

(1) Mandatory For All Canadian Provinces

(1) CD-MVSA (Canadian Motor Vehicle Safety Act)

Fantastic Vent in Bedroom (N/A with 50-Amp

Outside Entertainment Center with 32" TV and

50-Amp Package, Including: 26" Radius Entry Door

• 50-Amp Power Cord Power Patio Awning • 5.5-kW Onan Generator

Cappuccino Cherry

5,000-Pound Towing Hitch with 7-Way Plug Rear Mounted Roof Ladder Power Heated Mirrors

Rear Bumper Stainless Steel Wheel Liners Slide-Out Room Awning(s) (Where Applicable)

20-Gallon LP Tank Valve Stem Extenders

EXTERIOR KITCHEN (30FW)

Refrigerator, Sink, and Portable Gas Grill Gas Grill Stand and Propane Hose and Hook-Up Heated Holding Tank Compartment

FREE One-Year Membership - Coachmen Owners Association!

Coachmen is proud to sponsor the largest manufacturer-sponsored camping club in North America ... Coachmen Owners Association (COA). COA provides you a world of ways to enjoy your RV. This is FUN ON OVERDRIVE and provides: Free Trip Routing, Exciting Tours & Rallies, Free Campground Directory, Local/State Club Activities, Easy RVing Magazine Free, Theme Park Discounts, Fuel Discounts, Free onebigplanet® Memberships with discounts at 180,000 merchants, and Much More!

Every new Coachmen RV buyer is eligible for a 1-Year FREE membership in the Coachmen Owners Association. It all adds up to an easy ownership experience!

SPECIFICATIONS

LASS A GAS	27KB	30FW	31SB	33BH
ORD ENGINE V-10 6.8L 3-Valve	320 HP/460 TRQ	320 HP/460 TRQ	320 HP/460 TRQ	320 HP/460 TRQ
HEEL BASE	178″	190"	208″	208"
VWR	18,000 lbs	18,000 lbs	18,000 lbs	18,000 lbs
CWR	23,000 lbs	23,000 lbs	23,000 lbs	23,000 lbs
UEL CAPACITY	80 gal	80 gal	80 gal	80 gal
P GAS CAPACITY	20 gal	20 gal	20 gal	20 gal
URNACE (BTUs)	30,000	30,000	30,000	30,000
XTERIOR LENGTH (w/o dder)	29'	30' 3"	31' 9"	33'
XTERIOR HEIGHT (with A/C)	12'	12'	12'	12'
XTERIOR WIDTH	102"	102"	102"	102"
RESH WATER	45 gal	50 gal	50 gal	50 gal
REY WATER	40 gal	35 gal	35 gal	40 gal
LACK WATER	28 gal	35 gal	35 gal	28 gal
ATER HEATER	6 gal	6 gal	6 gal	6 gal
WNING SIZE	16′	20′	17′	12'
XTERIOR STORAGE	59 cu. ft.	63 cu. ft.	74 cu. ft.	90 cu. ft.

GVWR (Gross Vehicle Weight Rating): The maximum permissible seat to occupy. However, it is not intended that all seating positions weight of the unit, including the unloaded vehicle weight (UVW) plus all fluids, cargo, optional equipment, and accessories. For safety and product performance, do not exceed the GVWR.

equipped with a seat belt may be occupied while the vehicle is in motion, without regard to other weight factors.

GCWR (Gross Combined Weight Rating): The maximum total weight of the loaded unit, plus a tow vehicle. This includes the weight of both the unit and tow vehicle, fuel for each, all other fluids, cargo, occupants, optional equipment, and accessories.

Important Note: All capacities are approximate, and all dimensions are nominal. Coachmen motorhomes are designed to allow for a wide variety of uses, extended trips with two people, or short trips with multiple people. Accordingly, each unit allows ample room for beneficiary of this design, the customer also bears the respons select the proper combination of passengers, cargo, load, and tow vehicle without exceeding the chassis weight capabilities. Consumer may need additional braking capacity to tow loads greater than

Seat belts should always be worn for passenger safety. Seat belts are provided at most locations to allow convenience in selecting which

of passengers allowed while the vehicle is in motion will always at least equal the stated sleeping capacity. Though extra seat belts may be provided, for your safety and the proper operation of your vehicle, limit your passengers to the number allowed by the Net Carrying Capacity of your vehicle.

All information contained in this brochure is believed to be accurate at the time of publication. However, during the model year, it may be necessary to make revisions and Coachmen reserves the right to make all such changes without notice, including prices, colors, materials, equipment, and specifications as well as the addition of new models and the discontinuance of models shown in this brochure. Therefore, please consult with your Coachmen dealer and confirm the existence of any materials, design, or specifications that are material to your purchase decision.

All Coachmen motorhomes are designed to ensure that the number

© Copyright 2017 Coachmen RV, a Division of Forest River, Inc. -All Rights Reserved



Forest River, Inc. encourages our customers to purchase their Forest River products from a local dealership whenever possible because of the following reasons

- 1. Forest River, Inc. dealers are independently owned and operated businesses, so priority service and scheduling is at their discretion and is often provided to customers that purchased their unit at that dealership.
- 2. Purchasing locally allows customers to establish meaningful relationships with a dealer, enhancing the RV experience through assistance with product questions, user tips or RV regulations for your state or country, and much more!
- 3. Canadian customers must meet requirements to bring an RV purchased out of the country to their home. These requirements may involve additional inspections and ertifications, taxes and fees. Your local Canadian dealer is a professional at meeting
- heduling timely warranty repairs and adjustments through a local dealership vides far greater flexibility and convenience to you, the customer!
- the goal of Forest River, Inc. that all of our RV owners fully enjoy the RV experience and ustomer satisfaction meets or exceeds their expectations!



Fravel Easy™ Roadside Assistance!

RVing is easier with Coachmen's Travel Easy™ Roadside ssistance provided FREE the first year of ownership to those who purchase a New Coachmen RV. Administered by coach-Net, this service provides you with 24/7 operational, technical and emergency road service coverage. Also

ded is towing, fuel delivery, jump starts, lockout service, tire changes, mobile nanic, and unlimited technical assistance. Anywhere. Anytime. Travel Easy™ is the rity of knowing that help is an easy phone call away.



Coachmen RV, a Division of Forest River, Inc., A Berkshire Hathaway Company 423 N. Main St., P.O. Box 30, Middlebury, IN 46540

To learn more about Coachmen RV and our products and see how Coachmen is making the easy life easier, visit www.coachmenrv.com.





Most manufacturers use wood sidewalls that can expand, swell, and eventually mold. We use Azdel

It's impervious to water, won't rot or mold, and, with less than a 1% chance of delaminating, it ensures the long-term integrity of the sidewalls

COACHMEN ADVANTAGE

What is the Coachmen advantage? It's the collection of

unique features offered in a Coachmen motorhome to

ensure a smoother ride, a better camping experience,

Protected by a three-year warranty, these

sidewalls have a high-gloss gelcoat finish to

prevent fading. They are also 20% lighter than

wood substrate sidewalls, provide more occupan

cargo carrying capacity, and offer three times the

and a motorhome that will last for years.

insulation against extreme climates

1. NOBLE SELECT™

3. REINFORCED LAMINATION

2. AZDEL™ COMPOSITE

We vacuum bond and pinch roll every sidewall and floor, then perform a pull adhesion test. Mos manufacturers just do one process or the other. but by doing both we improve the strength and longevity of the sidewalls.

4. ELONGATED WHEELBASE

We offer longer wheelbases than other motorhome manufacturers because that means superior weight distribution. The result? Better handling and a smoother ride that results in less driver fatigue.

5. SITE RITE DASH™

Our dashes are angled 20 degrees forward. This increases the line of sight for the driver, and offers the best road visibility on the market.

6. EVEN COOL DUCT™

Our patented duct system evenly disperses air through the whole coach. And we use Amaco ducting instead of Styrofoam because it's antimicrobial, preventing the growth of bacteria and ensuring a cool, clean coach in even scorching

7. DIGITAL OWNER'S MANUAL

Coachmen website or our free app. Supplemented with videos, Power Points, and more, it's got all you need to know about your coach

Our owner's manuals are easy to access through the

INTERIOR DECOR COLOR SELECTIONS



Flush Mount, Double Door Refrigerator

















INTERIOR WOOD COLOR SELECTIONS


Estate Cherry




















































































EXTERIOR COLOR OPTIONS

New exterior graphics, including redesigned partial paint and full-body paint options, will make you stand out







EXTERIOR FEATURES





NEVER SETTLE

all-new Pursuit. look of your new Pursuit.

the enemy of success.

That's why we've added

more standard features



Complacency is With four separate floorplans to choose from, Pursuit is custom-

made to match your ambition. Stylishly built, comfortably spacious,

It's also gorgeous. With multiple exterior color options and elegant


colors and materials throughout the interior, you're going to love the

and more rugged than ever, it will be your steadfast exploration





Dine comfortably on the new fabric leatherette combination dinette with an upgraded foam package that contours to your body for maximum comfort.



Call it your office, or call it your command center: The upgraded dash with a computer workstation puts you in charge. When you're making big plans, you'll have the space



Pursuit offers a roomy interior along with these excellent features:

drawer guides offer an attractive and userfriendly interior design.

High-gloss cabinets

composite flooring from Beauflor™ is comfortable on bare feet, but rugged enough to resist tears, rips, and gouges.

Continuous

New roller shades throughout the vehicle keep the interior both cozy and private.

Setting out to see the world doesn't mean you have to leave tranquility behind Instead, we think there's plenty of room to bring along all your favorite domestic comforts. And thanks to the Pursuit's new standard upgrades and additional features, there's more now than ever to make you feel right at home.




Pursuit's drop-down bunk is designed to maximize space while stowed away. But at night the bunk's mattress sacrifices nothing in comfort, guaranteeing a good night's sleep.





Sleep soundly and in style with the comfortable support of a Serta mattress and an upgraded headboard. Dual wardrobes and deep drawers provide more storage options for long distance trips.



Stainless steel, porcelain, and an upgraded shower curtain work together to ensure your bathroom is comfortable, attractive, and—best of all—easy to keep clean.

FLOORPLANS

Pursuit features more spacious, more comfortable floorplan options than ever before.







