

ALL NEW FOR 2025, WHISKEY & LINEN INTERIOR



HINTS OF CARBON & WALNUT



ALL NEW EXTERIOR DESIGN



AIRY & BRIGHT FEEL OF LINEN

2025 WIDE-BODY, HIGH-PROFILE, DROP-FRAME LUXURY

KSTO

3RD A/C OPTIONAL, SECOND AWNING OPTIONAL



N



()

()

R



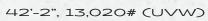




B

NEW WALNUT ACCENTS









42'-2", 13,020# (UVW)

2025 WIDE-BODY, HIGH-PROFILE, DROP-FRAME LUXURY




R

()

()

370RLLO COAT BENCH






COACHMEN **FIFTH WHEELS**

WWW.COACHMENRV.COM/FIFTHWHEELS

BROOKSTONE SPECIFICATIONS

MODEL	290RL	318RLL	344FL	370RLLO	374RK	398MBL
CARRYING CAPACITY (LBS)	3028	TBD	2211	2270	2480	2345
UVW (LBS)	11472	TBD	12789	12730	13020	13155
GVWR (LBS)	14500	TBD	15000	15000	15500	15500
HITCH WEIGHT (LBS)	2466	TBD	2823	2144	2212	2239
EXTERIOR HEIGHT (FACTORS STD. A/CS ONLY	13' 2"	13' 2"	13' 2"	13' 2"	13' 2"	13' 2"
FRESH WATER CAPACITY (GAL)	60	60	60	60	60	60
GREY WATER CAPACITY (GAL)	90	85	90	85	90	85
WASTE WATER CAPACITY (GAL)	45	45	90	45	45	45
AWNING LENGTH	17'	16'	14'	20'	18'	20'
WHEEL SIZE	16"	16"	16"	16"	16"	16"
EXTERIOR LENGTH (BUMPER TO CAP)	36' 4"	42' 2"	42' 2"	41' 4"	42' 2"	42' 2"
INTERIOR HEIGHT (COACH)	96"	96"	96"	96"	96"	96"
AXLE RATING (LBS)	7000	7000	7000	7000	7000	7000
TIRE SIZE	16" G	16" G	16" G	16" G	16" G	16" G



N

E

BOARD & BATTEN WALLS



NEW WHISKEY & LINEN INTERIOR INTERIOR CONVENIENCE PKG.



ROAD GUARDIAN +[™] WEATHER SHIELD +[™] SOLAR SOURCE+[™]

EXTERIOR CONVENIENCE PACKAGE - - -

SOLAR PANEL PACKAGE

AZDEL ON BOARD!

STO



AZDEL 6X™

GETAWAY +™

BROOKSTONE

AFOREST RIVER' BRAND NEW FOR 2025

Designer Whiskey & Linen Interior

ER

- Upgraded Beauflor[®] "Jackson" Travertine Luxury Resilient Flooring + Added to Pass-Through Storage
- Upgraded Carbon & Walnut Entertainment Center W/ JBL[®] Soundbar
- Upgraded 50" 4K <u>Smart</u> LED TV
- Upgraded Walnut Surfaces: Countertops, Interior Steps, & Accents*
- Designer Board & Batten Walls W/ Matte Black Hooks in Select Areas
- Designer Vernon Mist Accent Walls (Kitchen/ Main Bath)*
- Upgraded GE[®] A/C (s)^{*} W/ <u>Built-in Heat Pump</u> (Can Run up to Three A/Cs at Once)^{*}

- Upgraded GE[®] Profile[™] 30" Stainless Residential Microwave
- Upgraded GE[®] Profile[™] 24" Stainless Steel Oven W/ Residential Grate Style Cook Top
- Upgraded HD Clear View[™] LED Interior Lighting
- Upgraded Residential Matte Black Metal Paper Towel, Toilet Paper, & Cup Holders
- Upgraded Matte Black Main Shower Frame, Sprayer, & Lav Hardware
- Upgraded Marbled Main Shower Surround
- Upgraded Black & Chrome Mag Wheels
- Upgraded JBL[®] Marine Grade Exterior HD Speaker (Stereo Field of View)



All information contained in this publication is believed to be accurate at the time of print. However, during the model year, it may be necessary to make revisions and Coachmen reserves the right to make all such changes without notice, including prices, colors, materials, equipment and specifications, as well as the addition of new models and the discontinuance of models shown. Therefore, please consult with your Coachmen dealer and confirm the existence of any materials, design or specifications that are material to your purchase decision. Standards, options, and packages may vary by series. Copyright Coachmen 5th Wheels 2025. *= WHERE APPLICABLE. Revision Oct. 1st 2024



www.ForestRiverBuyLocal.com





* = Where Applicable

A LEADER IN QUALI

